

THE FRAMELESS ADVANTAGE

Unlike traditional face frame cabinetry, frameless cabinets combine the clean look of modern, full-overlay, flush-fitting doors and drawers. The unobstructed, full-access interiors create more storage and an organized space, while providing superior strength and trendsetting style.



STRENGTH

Solid full-top construction and drawers with a 75lb. load capacity provide superior strength, structural precision, and lasting value.




STYLE

Clean lines, slim gaps, and flush-fitting drawers compliment interior design styles ranging from ultra-modern to traditional.



SPACE

Greater accessibility, unobstructed by a frame, creates more usable space and gives you easy access to your items inside.



04 | BellmontCabinets.com | 05



QUALITY INSIDE & OUT

Designed to custom fit your home and your budget, 1600 Series gives you superior construction and lasting value without compromising beauty, space, or storage solutions.



VALUE

Our most affordable option, 1600 Series has all the advantages of frameless construction plus plenty of custom options.



FUNCTION

Blending beauty and practical features, our cabinets are built to withstand daily use while maintaining appearance and long-term value.



STORAGE

Full-extension drawers, roll-outs, and creative storage solutions give you greater organizing options and more usable space.




08 | BellmontCabinets.com | 09



CUSTOM MADE TO FIT YOU

Our most diverse cabinet line allows you to blend door styles, textures, and finish options. Choose from exotic or standard wood species, metal frame doors with glass for a sophisticated accent, or a creative design feature for a look that's all your own.



VERSATILE

1900 Series offers countless options and storage features to help you create your ideal space and express your style.



CUSTOM

Each Bellmont cabinet is built-to-order to give you a perfect fit that adds functional elegance and style to your home.



DETAILS

Choose modern accents like back-painted, clear, satin etched, or mirrored glass for a sophisticated, distinctive look all your own.

PHOTO: M-10 | Natural Aluminum | White Glass Precision Cabinetry & Design (Rancho Cordova, CA) David D. Livingston



12 | BellmontCabinets.com BellmontCabinets.com | 13



14 | BellmontCabinets.com | 15

SIMPLE, FUNCTIONAL, & SOPHISTICATED

Blend efficiency with subtle sophistication.

VERO's true absence of handles creates clean lines and smooth transitions between materials for a calm, soothing space with effortless style.



LINEAR RAIL

Our sleek and simple integrated rail system provides a slender, unseen channel for easy access to drawers. This system allows you to elevate the efficiency of your kitchen without interference from handles or hardware.

Available Finishes: Aluminum, Black, & White



CLEAN LINES

Precision cut frameless cabinets create straight lines and pleasing geometric patterns, providing smooth transitions between materials and color palettes.



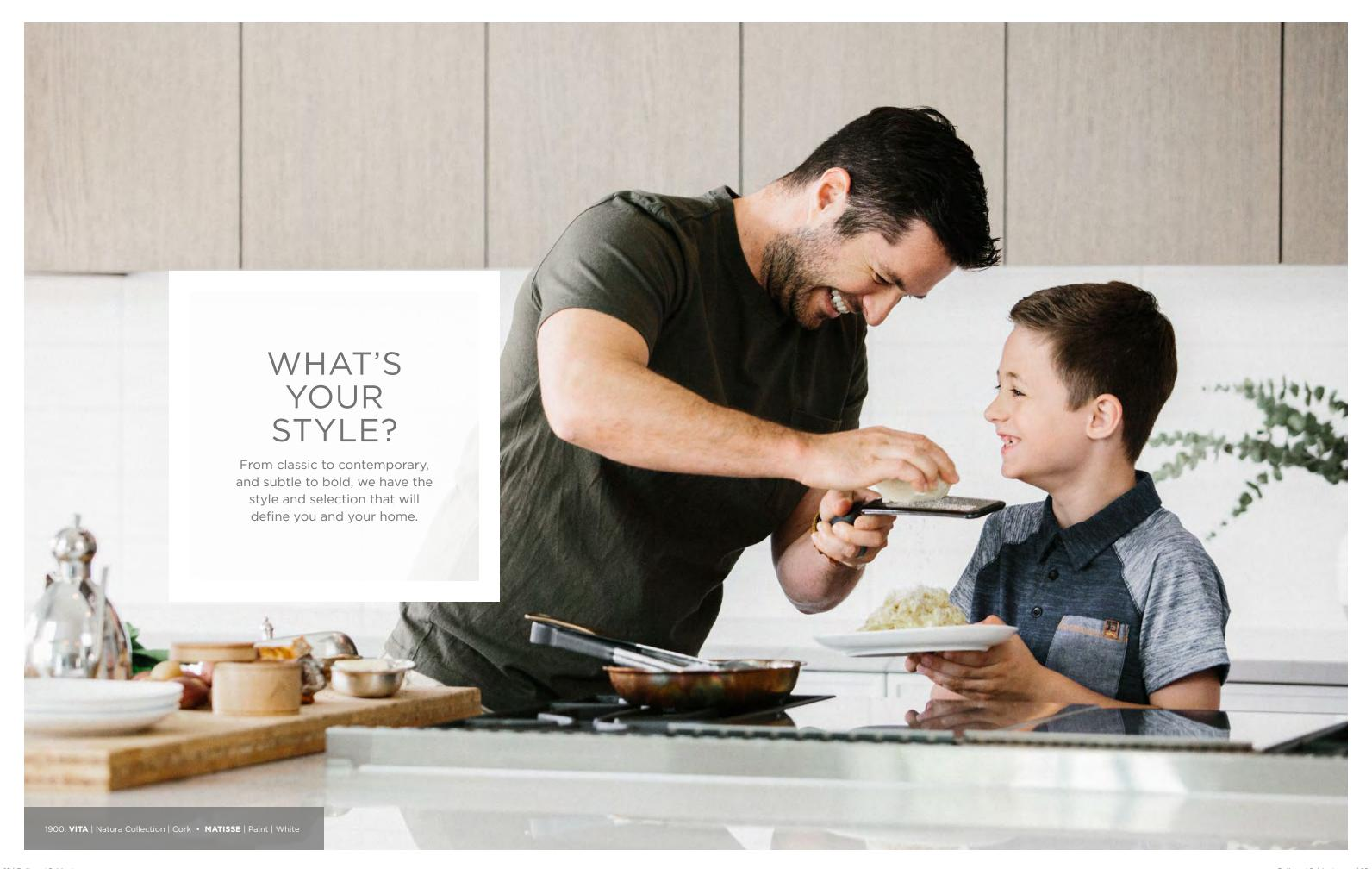
NO HANDLES

Eliminating handles and hardware helps focus the eye where it belongs — on the stunning door styles and complex finishes.

You'll delight in a calm, clutterfree space and appreciate the functionality and convenience.




16 | BellmontCabinets.com BellmontCabinets.com | 17



CLASSIC AMERICAN STYLE

A natural elegance that will stand the test of time.






A BLEND OF OLD & NEW

Combine simplicity and texture for a look all your own.







CLEAN, STRAIGHT LINES

Uniting form & function with harmonious materials.





1600



MATERIAL OPTIONS

P = Paint • A = Alder • RA = Rustic Alder • C = Cherry • RO = Red Oak • RWO = Rift White Oak • M = Maple T = Textured Laminate • VC = Velluto Collection • SC = Solido Collection • F = Thermofoil



PROVIDENCE Alder | Rosemary | Villa III

DENALI



SAVANNAH Paint | Biscuit | Mocha







CRYSTAL

Maple | Autumn | Black

BRIARCLIFF


Cherry | Toffee













MADISON Cherry | Toffee | Black



WHISTLER Alder | Peppercorn



OAK PARK Maple | Natural



SPRINGFIELD Paint | White



SONOMA Rustic Alder | Blue Corn Villa II








MATERIAL OPTIONS

P = Paint • A = Alder • RA = Rustic Alder • C = Cherry • RO = Red Oak • RWO = Rift White Oak • M = Maple • W = Walnut • S = Sapele

 ${\it *Available in Paint with Glaze or Heirloom Collection finish only.}$























Textured Laminate | Tuscan





PENTA Textured Laminate | Beach Textured Laminate | Coastal

MATERIAL OPTIONS

P = Paint • A = Alder • RA = Rustic Alder • C = Cherry • RO = Red Oak • RWO = Rift White Oak • M = Maple • W = Walnut • S = Sapele NC = Natura Collection • SC = Solido Collection • T = Textured Laminate • VC = Velluto Collection • F = Thermofoil

VERO



MADRID Cherry Veneer | Sienna



STOCKHOLM*
Walnut Veneer | Natural



ALBAPrefinished Wood Veneer
Cobblestone



VITA*
Prefinished Wood Veneer
Tumbleweed



SEASIDEPaint | Aqua



PORTAHigh-Gloss Laminate
Grigio Gloss



TERRATextured Laminate | Roanoke



FUSION*
Textured Laminate | Aspen



MODENA Soft-Touch Laminate | Grano



Soft-Touch Laminate | Noce



MATERIAL OPTIONS

P = Paint • C = Cherry • RWO = Rift White Oak • M = Maple • W = Walnut • S = Sapele

NC = Natura Collection • SC = Solido Collection • T = Textured Laminate • VC = Velluto Collection

*Vertical Grain Match

32 | BellmontCabinets.com | 33

METAL FRAME

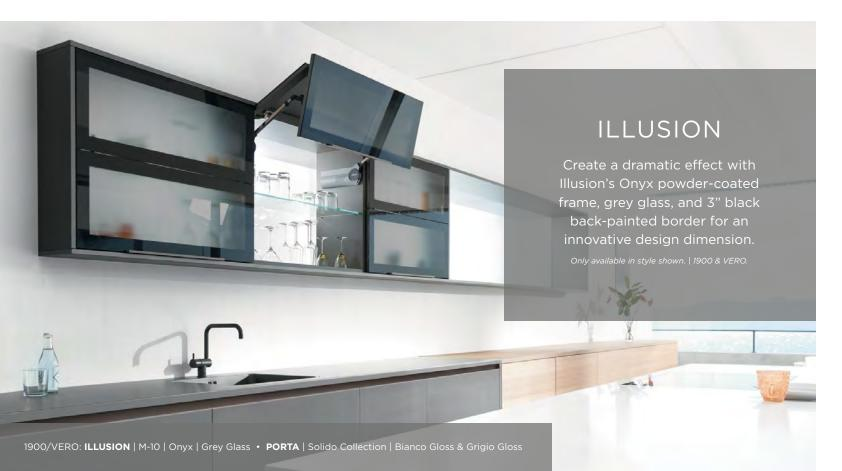
DOOR PROGRAM

FRAME & FINISH CONFIGURATIONS

Add a modern accent using metal frame cabinet doors to coordinate with contemporary and transitional door styles. Our metal frame configurations and finish options provide endless design possibilities to incorporate color, texture, or botanical elements into your space.



*For use with Back-Painted Glass only.



METAL FRAME

INSERT OPTIONS

STYLE, COLOR, & TEXTURE


Express your creativity with glass! Our insert options include back-painted, clear, satin etched, and mirrored glass. Along with a selection of architectural acrylic resin panels accented with organic materials to make cabinet doors uniquely yours.

- For use with Metal Frame Door Program only. -

BACK-PAINTED GLASS* - For use with M-10 frame configuration.



GLASS - M-2 frame configuration shown.



ACRYLIC RESIN - For use with M-3 frame configuration




VERO



THE FINISH DETAILS

Great pride is taken in our eco-sensitive finishing processes.

A blend of handcraftsmanship and state-of-the-art machinery produce beautiful color depth and a long-lasting smooth satin finish. Durability and ease of maintenance are ensured by the final automated application of our topcoat.



STAIN

Stains are hand-applied with our multi-step process and protected with multiple coats of clear, eco-sensitive catalyzed conversion varnish.



PAINT

Our durable, earth-friendly satin paint finishes are achieved through an innovative multi-layer application process of primers, pigmented color, and topcoat.



ARTISTRY

Replicate old-world charm and elegance by highlighting open wood grain and door details with unique paint colors, subtle dry-brush glazes, sanding, distressing, and other handcrafted touches.



HEIRLOOM

PAINT + GLAZE

Replicate the look of classic painted cabinetry and old world elegance. These unique paint colors include a subtle dry-brush glaze that results in a finish synonymous with heirloom furniture.











*Color related warranty claims are not available for this collection.



STAIN, GLAZE, & DISTRESSING

Ideal for accents or complete rooms of cabinetry. Each stain-based color is created with a pigment and glaze combination, allowing the wood grain to show through. Available in three finish levels, each adding a hand-applied detail such as sand-through and distressing.

- Available on Alder & Rustic Alder. | Villa III Shown. -
















VILLA I: Stain-Base Color & Glaze Combination
VILLA II: Villa I + Sand-Through Detailing

VILLA III: Villa II + Distressing - Splits, Edge Rasping, & Worm Holes

*Color related warranty claims are not available for this collection.



Cherry | Toffee* | Black

GLAZING

A vintage-inspired finish, glazing is a hand-applied transparent coating that highlights open wood grain and architectural details.

- Available on Paint, Alder, Cherry, Red Oak, Rift White Oak, & Maple. - Not all color combinations shown. | See your Bellmont Cabinet Co. Dealer for details.



*Premium Stain | **Color related warranty claims are not available for this collection.

COLOR & TEXTURE

Slightly opaque, these heavily pigmented stains coat the material's surface in color and allow the open wood grain to show through. The result is a paint-like finish with a textured surface.

- Available on Red Oak only. -






VERO


PAINT

Durable, lasting, earth-friendly satin paint finishes are achieved using an innovative multi-layer application process of primers, pigmented color, and topcoat. For best results, paint finish doors are constructed with a choice of all HDF or Maple & HDF wood material.



FASHION PAINT COLORS





COLOR SELECT PROGRAM

Pick any paint color from the Sherwin-Williams library to coordinate with your existing wall and trim finishes. Plus, you receive the same high-quality paint finish used for all of our standard color offerings.

Available in 1900 & VERO. | See your Bellmont Cabinet Co. Dealer for details.


ALDER

Native to the Pacific Northwest, Alder has a fine, smooth, straight grain with random mineral streaks, tight knots, and mild color variations from pale reds to reddish-browns.

- Also available in Rustic Alder, featuring random pin holes, knots, and grain variation. - Some exclusions apply. See your Bellmont Cabinet Co. Dealer for details.







VERO

CHERRY

Common in fine furniture, Cherry is an eastern grown hardwood that exhibits a smooth, tight grain, and mild color variations from pale yellows to deep reddish-browns. Fine pin holes, pitch pockets, grain variation, and darkening with age all occur naturally, adding to the beauty of Cherry.

RED OAK

A timeless American classic, Red Oak is known for its coarse texture, predominant contrasting grain patterns, and overall strength and durability. Color variations from pale yellows to reddish-browns are typical and more prominent with light or natural finishes.











1600



*Premium Sta



VERO

RIFT WHITE OAK

An American-grown hardwood, White Oak is light to medium-brown in color. Boards are cut perpendicular to the growth ring, creating a unique, straight grain pattern with light-colored flecks. The fresh, contemporary appearance is ideal for modern or classic door styles.

MAPLE

Admired for its consistency, Maple's dense, smooth grain patterns and uniform coloring allow it to take lighter stain colors well. The occasional dark mineral streak and mild color variations add to Maple's character.





1600

VERO







WALNUT

Black American Walnut grows in the eastern states, and like Cherry, has been synonymous with fine woodworking for centuries. This rich brown wood has an attractive grain pattern and is prized for its warmth and strength. Walnut will lighten with age and light exposure.

SAPELE

A member of the Mahogany family, Sapele is native to central Africa. This dense, strong wood, easily recognized by the well-defined ribbon grain pattern, is golden brown in color and will darken with age. For best results, use Sapele on flat panel or shaker style doors.






















VERO



*Premium Stain





WINDSWEPT

WEATHERED STAINS

Beautifully inconsistent, color variances are emphasized as the underlying wood grain is highlighted. Finished kitchens may be all the same, or range in color from door-to-door or within the same door.

- Available on Alder, Cherry, Red Oak, & Rift White Oak. | Shown on Red Oak. -









*Premium Stain
**Color related warranty claims are not available for this collection.

NATURA* COLLECTION

PREFINISHED WOOD VENEER

Sturdy, prefinished veneer panels with the same lively appearance and benefits as traditional hardwood panels. The advanced European mixmatch and varnishing technologies result in a high-quality low-sheen material ideal for European inspired designs.

- Door Styles: Alba & Vita -












VERO



*Due to the wood's natural surface, color and grain; variations from panel-to-panel and door-to-door may occur, and are not considered defects.



SOLIDO COLLECTION

HIGH-GLOSS & SUPER-MATTE LAMINATE

This lightweight, durable, and chemical resistant plastic is a 'green' product that can be recycled. The surface is treated with a transparent coating cured under UV-light to enhance durability.

- Door Style: Porta -







SYNCRO COLLECTION

TEXTURED LAMINATE (TSS)

As real as it gets, the synchronized grain and texture replicate the natural characteristics of wood. The traditional markings create an interplay of light and shadow that make this laminate a contemporary favorite!

- Door Styles: Terra, Firma, Penta, Nova, & Fusion - Some exclusions apply.















TEXTURED LAMINATE (TSS)

Combines sophisticated European technology with an artisan's vision that focuses on both detail and high-tech innovation. The result is a durable textured surface laminate that is clearly inspired by nature.

- Door Styles: Terra, Firma, Penta, Nova, & Fusion - Some exclusions apply.



LEGNO COLLECTION

TEXTURED LAMINATE (TSS)

The tactile and visual grains create a vintage feel that replicates exotic and reclaimed wood patterns and colors aged by the passing of time.

- Door Styles: Terra, Firma, Penta, Nova, & Fusion - Some exclusions apply.












1600

VERO



SALINA COLLECTION

TEXTURED LAMINATE (TSS)

The skillfully crafted brushed effect and unique texture create a durable laminate designed to replicate Sapele's beautiful ribbon wood grain pattern.

- Door Styles: Terra, Firma, & Fusion -





LINEA

1600

VERO

TEXTURED LAMINATE (TSS)

Growing in popularity, Conifer has a consistent and lively linear wood grain. The textured surfaces exhibit authentic natural character and focus on color, which continues to gain greater importance than the type of wood itself.

- Door Styles: Terra, Firma, & Fusion -









ARES

TEXTURED LAMINATE (TSS)

Inspired by the urban brickwork that characterizes industrial architecture, these textured laminates reflect the simplicity and depth of a concrete wall or troweled plaster.

- Door Styles: Firma -







1600

VERO

SOFT-TOUCH LAMINATE

Soft and silky to the touch, with scratch and fingerprint-resistant properties. These matte laminates are manufactured using a sophisticated coating process, making them a perfect low-maintenance alternative to real Oak or Walnut veneers.

- Door Styles: Modena, Verona, & Pisa -



























































ENVIRONMENTAL STEWARDS

Bellmont Cabinet Co. has demonstrated an ongoing commitment to environmental responsibility and sustainability for 30 years, and when given the choice, we choose 'GREEN'. Steps like these protect our planet and secure the future for our children.

This is why we're a certified member of the Environmental Stewardship Program (ESP), administered by the Kitchen Cabinet Manufacturers Association (KCMA). Joining this voluntary program supports our commitment to conservation and ensures our compliance in air quality, emissions, sustainable material usage, energy-efficient manufacturing, and waste & recycling management.

Photography and color samples have been reproduced as accurately as possible and are for depiction only. To ensure highest satisfaction, we recommend ordering finished material samples for best color, wood grain, and finish representation when making your selection.

© 8/20 Bellmont Cabinet Co.



